J.P.Morgan

Asia Pacific Equity Research

30 May 2017

Neutral

Price: M\$3.59 29 May 2017 Price Target: M\$3.90

Price Target: M\$3.90 PT End Date: 30 Dec 2017

Sunway Bhd (SWB MK)

1Q17 within expectations; slow start to Property Development

Results were within expectations, with core net income up 3% Y/Y to make 19% of JPMe/consensus. We expect seasonal weakness and lumpy contributions to normalize for the Property Development, Construction, and Quarry segments over the rest of the year, while Property Investment should remain strong on the opening of Velocity Mall in Dec-16. We like Sunway Bhd (SWB) in the longer term for its integrated businesses, strong branding, and asset-light model, but believe that at the mean discount to RNAV, the stock is fully valued after its recent 8% outperformance vs the KLCI, hence our recent downgrade on SWB to Neutral in our 26 May 2017 sector report entitled *Malaysia Developers: Bottoming, expecting a gradual lift: Still OW on ECW, upgrade SPSB and UEMS to OW, cut SWB to Neutral here.* Our top picks are Eco World (OW) and SP Setia (OW, SPSB), and we are also OW on UEM Sunrise (UEMS).

- 1Q17 core net income made 19% of JPMe/consensus, in line with results from peers SPSB and UEMS. Overall, seasonal weakness and lumpy contributions in the Property Development, Construction, and Quarry segments was balanced by stronger Property Investment, lower minorities, and higher finance income.
- Property Development started the year slow, with profits down 86% Y/Y on lower progress billings in the seasonally weak first quarter and lumpy contribution from projects approaching completion. However, we expect contributions to improve supported by group unbilled sales of M\$1.4B, or at 1.2x historical revenue. Group pre-sales made 13% of management's M\$1.1B target, but this was in line with peers that have reported. While domestic pre-sales were down 59%Y/Y to make only 8% of our forecast, we expect this to improve with M\$2B in planned launches coming mainly in 2H17 (vs M\$650MM for 2016).
- Prop investment up 21% Y/Y on the opening of Velocity Mall, adding 880,000 sqft in NLA to SWB's asset portfolio from Dec-16, compensating for weaker Construction and Quarry, down 2% Y/Y and 86% Y/Y, respectively, on lumpy contributions.

Table 1: Sunway: 3Q16 results summary

M\$ mn, YE Dec	1Q17	1Q16	Y/Y	4Q16	Q/Q
Revenue	1,091	1,069	2%	1,364	-20%
Core Operating profit	117	150	-22%	252	-54%
Operating margin	10.7%	14.0%		18.4%	
Net finance costs	-7	-16	-58%	-26	-74%
Associates & JVs	43	43	1%	45	-4%
Core PBT	153	178	-14%	230	-33%
Net income	108	102	6%	186	-42%
Core net income	108	105	3%	162	-33%
Core margin	9.9%	9.8%		11.9%	
Core EPS (sen)	5.28	5.59	-6%	7.85	-33%

Source: Company.

Table 2: Sunway: 3Q16 core operating profit breakdown

M\$mn, YE Dec.	1Q17	1Q16	Y/Y	4Q16	Q/Q
Prop development	8	56	-86%	119	-93%
Prop investment	44	36	21%	52	-15%
Construction	35	36	-2%	28	23%
Trading & Manufacturing	13	9	47%	21	-39%
Quarry	1	6	-86%	1	-39%
Others	17	7	135%	30	-45%
Core operating profit	117	150	-22%	252	-54%

Source: Company.

Table 3: Sunway: 3Q16 core operating margins

M\$mn, YE Dec.	ec. 4Q16		Y/Y	3Q16	Q/Q
Property Development	5.5%	23.8%	-18 ppts	28.8%	-23 ppts
Property Investment	23.6%	21.5%	2 ppts	29.9%	-6 ppts
Construction	11.0%	11.4%	0 ppts	8.5%	2 ppts
Trading & Manufacturing	5.1%	4.4%	1 ppts	9.6%	-5 ppts
Quarry	2.2%	16.5%	-14 ppts	2.7%	0 ppts
Others	10.5%	5.8%	5 ppts	17.4%	-7 ppts
Core operating margin	10.7%	14.0%	-3 ppts	18.4%	-8 ppts

Source: Company.

Table 4: Developer domestic pre-sales

M\$mn	1QCY17	1QCY16	Y/Y	4QCY16	Q/Q
SP Setia	352	264	33%	1,686	-79%
Sunway	75	184	-59%	175	-57%
UEM Sunrise	146	56	160%	567	-74%
TOTAL DEVELOPERS	573	504	14%	2,428	-76%

Source: Companies.

Table 5: Developer peer comparison

As at: 29 May-17	FYE	Mkt cap	Price	Rating	Target	P/E	(x)	EPS (rowth	Net di	v yield	P/B (x)	ROE (x)	RNAV (x)	Prem/disc
		(US\$mn)	(M\$)		(M\$)	CY17E	CY18E	CY17E	CY18E	FY17E	FY18E	FY17E	FY17E	(M\$)	to RNAV
Eco World Develop	Oct	1,089	1.58	OW	1.90	27.3	16.3	21.2%	68.1%	0.0%	0.0%	1.1	4.4	2.90	-46%
Mah Sing Group	Dec	880	1.56	N	1.65	11.9	12.8	-6.6%	-7.1%	3.3%	3.1%	1.1	11.3	2.15	-27%
SP Setia	Dec	2,532	3.79	OW	4.40	15.1	17.4	-4.4%	-12.8%	4.7%	3.5%	1.2	7.8	6.10	-38%
Sunway	Dec	1,710	3.59	N	3.90	12.8	12.0	1.6%	6.7%	3.4%	3.7%	1.0	7.5	5.45	-34%
UEM Sunrise	Dec	1,317	1.24	OW	1.60	30.8	28.0	41.1%	10.1%	0.0%	1.0%	0.9	2.8	2.90	-57%
Weighted average		7,527				18.7	17.3	-0.2%	-0.7%	2.8%	2.5%	1.1	6.8		-40%

Source: Bloomberg, J.P. Morgan estimates.

Investment Thesis

We continue to like Sunway for its integrated businesses (50-60% earnings from Construction and Property Investment), with strong branding and assets (property development landbank and commercial assets through its 36% stake in Sunway REIT). We also like its asset-light model, with the next asset recycling and potential value-unlocking from recently completed large properties (Pinnacle office tower and Velocity Mall). However, following its share price outperformance and what we believe to be near-fair valuations, we are Neutral on SWB at current levels.

Valuation

Our Dec-17 PT of M\$3.90 is based on a 30% discount to RNAV, in line with the sector's historical mean.

Developer RNAV band



Source: Bloomberg, J.P. Morgan.

Sunway RNAV

	%		Undeveloped	Remaining	Years to	Revaluation	_
Projects	stake	Description	land (acres)	GDV (M\$ M)	develop	surplus (M\$ M)	Comments
Klang Valley							
Sunway Damansara	60%	Residential/commercial township	15	1,691	5	127	Discounted at WACC of 10%
Sunway South Quay	60%	Lakeside mixed development	40	3,087	7	277	Discounted at WACC of 10%
Sunway Monterez	60%	Residential	4	38	2	2	Discounted at WACC of 10%
Sunway Semenyih	70%	Residential	398	729	10	54	Discounted at WACC of 10%
Sunway Cheras	100%	Residential	6	17	2	2	Discounted at WACC of 10%
Sunway Duta	60%	Residential	3	120	3	12	Discounted at WACC of 10%
Sunway Montana	100%	Residential	2	56	3	6	Discounted at WACC of 10%
Sunway Resort City	100%	Commercial	15	660	6	70	Discounted at WACC of 10%
Sunway Velocity	85%	Mixed development	10	1,984	6	265	Discounted at WACC of 10%
Sunway Tower KL 1	100%	Office	1	240	3	21	Discounted at WACC of 10%
Sunway Velocity Two	50%	Residential	8	2.000	10	199	Discounted at WACC of 10%
Melawati	100%	Residential	2	43	2	5	Discounted at WACC of 10%
Sg Long	80%	Residential	111	277	4	23	Discounted at WACC of 10%
Mont Putra, Rawang	100%	Residential	163	156	6	13	Discounted at WACC of 10%
Kelana Jaya	100%	Mixed development	22	1,900	5	235	Discounted at WACC of 10%
Kampung Subang	80%	Industrial	6	110	2	18	Discounted at WACC of 10%
Kampung Subang	00 /0	maastiai	808	13,107		1,329	Discounted at WAGG OF 1070
Northern			000	13,107		1,323	
Sunway City Ipoh	65%	Residential	441	1,048	10	85	Discounted at WACC of 10%
Sunway Tunas, Balik Pulau	100%	Residential	9	60	2	7	Discounted at WACC of 10%
Sunway Betong, Balik Pulau	100%	Residential	20	110	2	13	Discounted at WACC of 10%
Paya Terubong		Residential	24	1,500	6	181	Discounted at WACC of 10%
Sungai Ara		Residential	81	849	8	102	Discounted at WACC of 10%
•		Residential	53	725	5	87	Discounted at WACC of 10%
Bukit Mertajam	100%	Residential	627	4,293	<u> </u>	476	Discounted at WACC of 10%
Singapore			V2.	.,200		•	
Novena	30%	Medical suites, retail, hotel	0	0	3	5	Discounted at WACC of 10%
Sembawang, Singapore		Residential	5	1,560	4	62	Discounted at WACC of 10%
oomaanang, omgaporo	.0070		5	1,560		67	2.0004
Johor							
Bukit Lenang		Residential	65	698	3	67	Discounted at WACC of 10%
Medini	38%	Mixed development	656	11,293	15	584	Discounted at WACC of 10%
Pendas	60%	Mixed development	1,079	18,000	20	671	Discounted at WACC of 10%
China			1,800	29,991		1,323	
China Cunway Cuanghaa	CE0/	Mixed development	4	67	2	5	Discounted at WACC of 10%
Sunway Guanghao		Mixed development	4				
Tianjin Eco City I ndia	60%	Mixed development	6	575	6	28	Discounted at WACC of 10%
Sunway OPUS Grand India	50%	Condos	24	702	5	10	Discounted at WACC of 10%
Sunway MAK Signature Residence		Residential	14	181	5	12	
JV with M.A.K Builders) Australia	30 /0	. co.domini	17	101	3	12	Discounted at WACC of 10%
Nonderland Business Park (Sydney)	45%	Industrial	13	44	3	2	Discounted at WACC of 10%
Tondonand Dusiness I aik (Sydney)	1 ∪/0	maadiiai	61	1,569	J	57	Dissounted at WAGG OF 1076
Total			3,301	50,520		3,251	

Source: Company data, J.P. Morgan estimates.

Sunway RNAV

	Value (M\$ M)	Comments
Revaluation surplus	3,251	
Book value as at Dec-16	7,125	
Revaluation gain from investment properties	307	Value 36%-owned Sunway REIT at PT of M\$1.70
Revaluation gain from construction division	1,083	Valued at market price of M\$2.00/share
Outstanding cash obligation for land	(697)	Discounted value for Iskandar land purchase
Total RNAV	11,069	
Number of shares (M)	2,033	
RNAV per share (M\$)	5.45	
PT (M\$)	3.90	30% discount to RNAV

Source: J.P. Morgan estimates.

Risks to Rating and Price Target

Upside risks include: (1) reasonably priced and accretive landbank acquisitions, especially in the more resilient Klang Valley, where pre-sales have held up better amid the slower consumer environment; (2) asset recycling into 36%-held Sunway REIT, resulting in value-unlocking for shareholders; and (3) stronger-than-expected property sales. Downside risks include slower-than-expected property pre-sales and keen competition in the Iskandar region in Johor.

Property

Simone Yeoh AC (60-3) 2718-0710

simone.x.yeoh@jpmorgan.com

Bloomberg JPMA YEOH <GO>

Sin Wong

(60-3) 2718-0711

sin.f.wong@jpmorgan.com

Hoy Kit Mak

(60-3) 2718-0713

hoykit.mak@jpmorgan.com

JPMorgan Securities (Malaysia) Sdn. Bhd. (18146-X)

www.jpmorganmarkets.com

Other Companies Discussed in This Report (all prices in this report as of market close on 29 May 2017) Eco World Development (ECOW.KL/M\$1.58/Overweight), SP Setia (SETI.KL/M\$3.79/Overweight), UEM Sunrise Bhd (UMSB.KL/M\$1.24/Overweight)

Analyst Certification: The research analyst(s) denoted by an "AC" on the cover of this report certifies (or, where multiple research analysts are primarily responsible for this report, the research analyst denoted by an "AC" on the cover or within the document individually certifies, with respect to each security or issuer that the research analyst covers in this research) that: (1) all of the views expressed in this report accurately reflect his or her personal views about any and all of the subject securities or issuers; and (2) no part of any of the research analyst's compensation was, is, or will be directly or indirectly related to the specific recommendations or views expressed by the research analyst(s) in this report. For all Korea-based research analysts listed on the front cover, they also certify, as per KOFIA requirements, that their analysis was made in good faith and that the views reflect their own opinion, without undue influence or intervention.

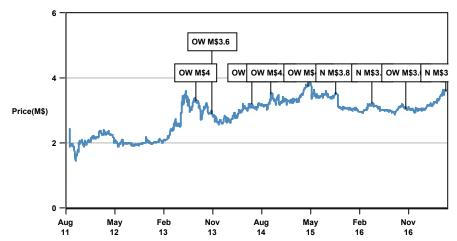
J.P. Morgan does and seeks to do business with companies covered in its research reports. As a result, investors should be aware that the firm may have a conflict of interest that could affect the objectivity of this report. Investors should consider this report as only a single factor in making their investment decision.

Important Disclosures

- Market Maker/ Liquidity Provider: J.P. Morgan Securities plc and/or an affiliate is a market maker and/or liquidity provider in securities issued by Sunway Bhd, SP Setia, Eco World Development, UEM Sunrise Bhd.
- Client: J.P. Morgan currently has, or had within the past 12 months, the following entity(ies) as clients: UEM Sunrise Bhd.
- Other Significant Financial Interests: J.P. Morgan owns a position of 1 million USD or more in the debt securities of Sunway Bhd, SP Setia, Eco World Development, UEM Sunrise Bhd.

Company-Specific Disclosures: Important disclosures, including price charts and credit opinion history tables, are available for compendium reports and all J.P. Morgan—covered companies by visiting https://jpmm.com/research/disclosures, calling 1-800-477-0406, or e-mailing research.disclosure.inquiries@jpmorgan.com with your request. J.P. Morgan's Strategy, Technical, and Quantitative Research teams may screen companies not covered by J.P. Morgan. For important disclosures for these companies, please call 1-800-477-0406 or e-mail research.disclosure.inquiries@jpmorgan.com.

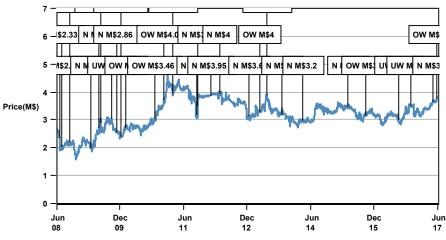
Sunway Bhd (SWAY.KL, SWB MK) Price Chart



Rating	Share Price (M\$)	Price Target (M\$)
OW	3.30	4.00
OW	2.88	3.60
OW	3.19	3.80
OW	3.52	4.10
OW	3.74	4.30
N	3.50	3.80
N	3.24	3.30
OW	3.06	3.60
N	3.60	3.90
	OW OW OW OW OW N N	OW 3.30 OW 2.88 OW 3.19 OW 3.52 OW 3.74 N 3.50 N 3.24 OW 3.06

Source: Bloomberg and J.P. Morgan; price data adjusted for stock splits and dividends initiated coverage Jul 26, 2013.

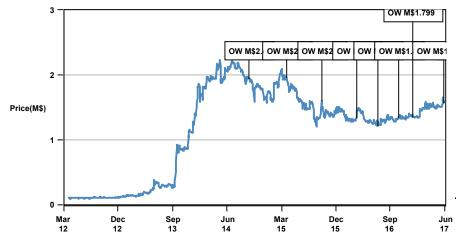
SP Setia (SETI.KL, SPSB MK) Price Chart



Source: Bloomberg and J.P. Morgan; price data adjusted for stock splits and dividends. Initiated coverage Jun 24, 2008.

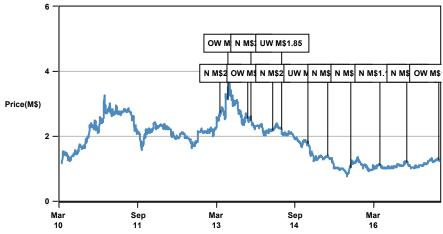
Date	Rating	Share Price (M\$)	Price Target (M\$)
24-Jun-08	N	2.36	2.46
16-Jul-08	N	2.04	2.33
25-Sep-08	N	2.21	2.00
19-Mar-09	N	2.03	1.80
02-Jun-09	N	2.72	2.40
18-Jun-09	UW	2.92	2.53
17-Sep-09	UW	3.07	2.60
30-Oct-09	N	2.58	2.86
04-Dec-09	OW	2.40	2.86
14-Jan-10	OW	2.73	3.00
23-Sep-10	OW	3.04	3.46
10-Dec-10	OW	3.72	4.06
28-Feb-11	OW	3.94	4.50
22-Sep-11	N	3.19	3.50
28-Sep-11	N	3.50	3.90
20-Jan-12	N	3.88	3.95
10-Apr-12	N	3.96	4.00
13-Dec-12	N	3.15	3.60
14-Mar-13	OW	3.30	4.00
15-May-13	OW	3.91	4.60
23-Sep-13	N	3.20	3.50
26-Mar-14	N	2.98	3.20
17-Apr-15	N	3.47	3.50
19-Sep-15	OW	3.17	3.80
27-Jun-16	UW	3.01	2.80
14-Oct-16	UW	3.50	3.10
17-Apr-17	N	3.67	3.80
26-May-17	OW	3.79	4.40

Eco World Development (ECOW.KL, ECW MK) Price Chart



Date	Rating	Share Price (M\$)	Price Target (M\$)
16-Sep-14	OW	1.94	2.40
27-Mar-15	OW	1.95	2.60
19-Sep-15	OW	1.60	2.10
14-Mar-16	OW	1.34	1.90
28-Jun-16	OW	1.22	1.70
14-Oct-16	OW	1.34	1.80
20-Dec-16	OW	1.36	1.80
26-May-17	OW	1.57	1.90

Source: Bloomberg and J.P. Morgan; price data adjusted for stock splits and dividends. Initiated coverage Sep 16, 2014.



Date	Rating	Share Price (M\$)	Price Target (M\$)
21-Mar-13	N	2.74	2.80
16-May-13	OW	3.15	3.60
05-Oct-13	OW	2.56	3.00
28-Oct-13	N	2.50	2.30
26-Mar-14	N	2.18	2.00
27-May-14	UW	2.23	1.85
27-Nov-14	UW	1.79	1.70
17-Apr-15	N	1.41	1.50
19-Sep-15	N	1.06	1.20
08-Apr-16	N	1.11	1.10
14-Oct-16	N	1.21	1.10
26-May-17	OW	1.28	1.60

Source: Bloomberg and J.P. Morgan; price data adjusted for stock splits and dividends initiated coverage Mar 21, 2013.

The chart(s) show J.P. Morgan's continuing coverage of the stocks; the current analysts may or may not have covered it over the entire period.

J.P. Morgan ratings or designations: OW = Overweight, N= Neutral, UW = Underweight, NR = Not Rated

Explanation of Equity Research Ratings, Designations and Analyst(s) Coverage Universe:

J.P. Morgan uses the following rating system: Overweight [Over the next six to twelve months, we expect this stock will outperform the average total return of the stocks in the analyst's (or the analyst's team's) coverage universe.] Neutral [Over the next six to twelve months, we expect this stock will perform in line with the average total return of the stocks in the analyst's (or the analyst's team's) coverage universe.] Underweight [Over the next six to twelve months, we expect this stock will underperform the average total return of the stocks in the analyst's (or the analyst's team's) coverage universe.] Not Rated (NR): J.P. Morgan has removed the rating and, if applicable, the price target, for this stock because of either a lack of a sufficient fundamental basis or for legal, regulatory or policy reasons. The previous rating and, if applicable, the price target, no longer should be relied upon. An NR designation is not a recommendation or a rating. In our Asia (ex-Australia) and U.K. small- and mid-cap equity research, each stock's expected total return is compared to the expected total return of a benchmark country market index, not to those analysts' coverage universe. If it does not appear in the Important Disclosures section of this report, the certifying analyst's coverage universe can be found on J.P. Morgan's research website, www.jpmorganmarkets.com.

Coverage Universe: Yeoh, Simone Xenia: Astra Agro Lestari (AALI.JK), Capitaland Malaysia Mall Trust (CAMA.KL), Eco World Development (ECOW.KL), First Resources Limited (FRLD.SI), Genting Plantations (GENP.KL), Golden Agri-Resources Ltd (GAGR.SI), IGB REIT (IGRE.KL), IHH Healthcare Bhd (IHHH.KL), IOI Corp. (IOIB.KL), KLCCP Stapled Group (KLCC.KL), KPJ Healthcare Berhad (KPJH.KL), Kuala Lumpur Kepong (KLKK.KL), Mah Sing Group Berhad (MAHS.KL), SP Setia (SETI.KL), Salim Ivomas Pratama (SIMP.JK), Sime Darby Berhad (SIME.KL), Sunway Bhd (SWAY.KL), Sunway REIT (SUNW.KL), Top Glove Corporation (TPGC.KL), UEM Sunrise Bhd (UMSB.KL), Wilmar International Limited (WLIL.SI)

J.P. Morgan Equity Research Ratings Distribution, as of April 03, 2017

	Overweight	Neutral	Underweight
	(buy)	(hold)	(sell)
J.P. Morgan Global Equity Research Coverage	43%	46%	11%
IB clients*	51%	49%	31%
JPMS Equity Research Coverage	43%	50%	7%
IB clients*	66%	63%	47%

^{*}Percentage of investment banking clients in each rating category.

For purposes only of FINRA/NYSE ratings distribution rules, our Overweight rating falls into a buy rating category; our Neutral rating falls into a hold rating category; and our Underweight rating falls into a sell rating category. Please note that stocks with an NR designation are not included in the table above.

Equity Valuation and Risks: For valuation methodology and risks associated with covered companies or price targets for covered companies, please see the most recent company-specific research report at http://www.jpmorganmarkets.com, contact the primary analyst or your J.P. Morgan representative, or email research.disclosure.inquiries@jpmorgan.com.

Equity Analysts' Compensation: The equity research analysts responsible for the preparation of this report receive compensation based upon various factors, including the quality and accuracy of research, client feedback, competitive factors, and overall firm revenues.

Registration of non-US Analysts: Unless otherwise noted, the non-US analysts listed on the front of this report are employees of non-US affiliates of JPMS, are not registered/qualified as research analysts under NASD/NYSE rules, may not be associated persons of JPMS, and may not be subject to FINRA Rule 2711 and NYSE Rule 472 restrictions on communications with covered companies, public appearances, and trading securities held by a research analyst account.

Other Disclosures

J.P. Morgan ("JPM") is the global brand name for J.P. Morgan Securities LLC ("JPMS") and its affiliates worldwide. J.P. Morgan Cazenove is a marketing name for the U.K. investment banking businesses and EMEA cash equities and equity research businesses of JPMorgan Chase & Co. and its subsidiaries

All research reports made available to clients are simultaneously available on our client website, J.P. Morgan Markets. Not all research content is redistributed, e-mailed or made available to third-party aggregators. For all research reports available on a particular stock, please contact your sales representative.

Options related research: If the information contained herein regards options related research, such information is available only to persons who have received the proper option risk disclosure documents. For a copy of the Option Clearing Corporation's Characteristics and Risks of Standardized Options, please contact your J.P. Morgan Representative or visit the OCC's website at http://www.optionsclearing.com/publications/risks/riskstoc.pdf

Legal Entities Disclosures

U.S.: JPMS is a member of NYSE, FINRA, SIPC and the NFA. JPMorgan Chase Bank, N.A. is a member of FDIC. U.K.: JPMorgan Chase N.A., London Branch, is authorised by the Prudential Regulation Authority and is subject to regulation by the Financial Conduct Authority and to limited regulation by the Prudential Regulation Authority. Details about the extent of our regulation by the Prudential Regulation Authority are available from J.P. Morgan on request. J.P. Morgan Securities plc (JPMS plc) is a member of the London Stock Exchange and is authorised by the Prudential Regulation Authority and regulated by the Financial Conduct Authority and the Prudential Regulation Authority. Registered in England & Wales No. 2711006. Registered Office 25 Bank Street, London, E14 5JP. South Africa: J.P. Morgan Equities South Africa Proprietary Limited is a member of the Johannesburg Securities Exchange and is regulated by the Financial Services Board. Hong Kong: J.P. Morgan Securities (Asia Pacific) Limited (CE number AAJ321) is regulated by the Hong Kong Monetary Authority and the Securities and Futures Commission in Hong Kong and/or J.P. Morgan Broking (Hong Kong) Limited (CE number AAB027) is regulated by the Securities and Futures Commission in Hong Kong. Korea: This material is issued and distributed in Korea by or through J.P. Morgan Securities (Far East) Limited, Seoul Branch, which is a member of the Korea Exchange(KRX) and is regulated by the Financial Services Commission (FSC) and the Financial Supervisory Service (FSS). Australia: J.P. Morgan Australia Limited (JPMAL) (ABN 52 002 888 011/AFS Licence No: 238188) is regulated by ASIC and J.P. Morgan Securities Australia Limited (JPMSAL) (ABN 61 003 245 234/AFS Licence No: 238066) is regulated by ASIC and is a Market, Clearing and Settlement Participant of ASX Limited and CHI-X. Taiwan: J.P.Morgan Securities (Taiwan) Limited is a participant of the Taiwan Stock Exchange (company-type) and regulated by the Taiwan Securities and Futures Bureau. India: J.P. Morgan India Private Limited (Corporate Identity Number - U67120MH1992FTC068724), having its registered office at J.P. Morgan Tower, Off. C.S.T. Road, Kalina, Santacruz - East, Mumbai - 400098, is registered with Securities and Exchange Board of India (SEBI) as a 'Research Analyst' having registration number INH000001873. J.P. Morgan India Private Limited is also registered with SEBI as a member of the National Stock Exchange of India Limited (SEBI Registration Number - INB 230675231/INF 230675231/INE 230675231), the Bombay Stock Exchange Limited (SEBI Registration Number - INB 010675237/INF 010675237) and as a Merchant Banker (SEBI Registration Number - MB/INM000002970). Telephone: 91-22-6157 3000, Facsimile: 91-22-6157 3990 and Website: www.jpmipl.com. For non local research reports, this material is not distributed in India by J.P. Morgan India Private Limited. Thailand: This material is issued and distributed in Thailand by JPMorgan Securities (Thailand) Ltd., which is a member of the Stock Exchange of Thailand and is regulated by the Ministry of Finance and the Securities and Exchange Commission and its registered address is 3rd Floor, 20 North Sathorn Road, Silom, Bangrak, Bangkok 10500. Indonesia: PT J.P. Morgan Securities Indonesia is a member of the Indonesia Stock Exchange and is regulated by the OJK a.k.a. BAPEPAM LK. Philippines: J.P. Morgan Securities Philippines Inc. is a Trading Participant of the Philippine Stock Exchange and a member of the Securities Clearing Corporation of the Philippines and the Securities Investor Protection Fund. It is regulated by the Securities and Exchange Commission. Brazil: Banco J.P. Morgan S.A. is regulated by the Comissao de Valores Mobiliarios (CVM) and by the Central Bank of Brazil. Mexico: J.P. Morgan Casa de Bolsa, S.A. de C.V., J.P. Morgan Grupo Financiero is a member of the Mexican Stock Exchange and authorized to act as a broker dealer by the National Banking and Securities Exchange Commission. Singapore: This material is issued and distributed in Singapore by or through J.P. Morgan Securities Singapore Private Limited (JPMSS) [MCI (P) 202/03/2017 and Co. Reg. No.: 199405335R], which is a member of the Singapore Exchange Securities Trading Limited and/or JPMorgan Chase Bank, N.A., Singapore branch (JPMCB Singapore) [MCI (P) 089/09/2016], both of which are regulated by the Monetary Authority of Singapore. This material is issued and distributed in Singapore only to accredited investors, expert investors and institutional investors, as defined in Section 4A of the Securities and Futures Act, Cap. 289 (SFA). This material is not intended to be issued or distributed to any retail investors or any other investors that do not fall into the classes of "accredited investors," "expert investors" or "institutional investors," as defined under Section 4A of the SFA. Recipients of this document are to contact JPMSS or JPMCB Singapore in respect of any matters arising from, or in connection with, the document. Japan: JPMorgan Securities Japan Co., Ltd. and JPMorgan Chase Bank, N. Tokyo Branch are regulated by the Financial Services Agency in Japan. Malaysia: This material is issued and distributed in Malaysia by JPMorgan Securities (Malaysia) Sdn Bhd (18146-X) which is a Participating Organization of Bursa Malaysia Berhad and a holder of Capital Markets Services License issued by the Securities Commission in Malaysia. Pakistan: J. P. Morgan Pakistan Broking (Pvt.) Ltd is a member of the Karachi Stock Exchange and regulated by the Securities and Exchange Commission of Pakistan. Saudi Arabia: J.P. Morgan Saudi Arabia Ltd. is authorized by the Capital Market Authority of the Kingdom of Saudi Arabia (CMA) to carry out dealing as an agent, arranging, advising and custody, with respect to securities business under licence number 35-07079 and its registered address is at 8th Floor, Al-Faisaliyah Tower, King Fahad Road, P.O. Box 51907, Riyadh 11553, Kingdom of Saudi Arabia. Dubai: JPMorgan Chase Bank, N.A., Dubai Branch is regulated by the Dubai Financial Services Authority (DFSA) and its registered address is Dubai International Financial Centre - Building 3, Level 7, PO Box 506551, Dubai, UAE.

Country and Region Specific Disclosures

U.K. and European Economic Area (EEA): Unless specified to the contrary, issued and approved for distribution in the U.K. and the EEA by JPMS plc. Investment research issued by JPMS plc has been prepared in accordance with JPMS plc's policies for managing conflicts of interest arising as a result of publication and distribution of investment research. Many European regulators require a firm to establish, implement and maintain such a policy. Further information about J.P. Morgan's conflict of interest policy and a description of the effective internal organisations and administrative arrangements set up for the prevention and avoidance of conflicts of interest is set out at the following link https://www.jpmorgan.com/jpmpdf/1320678075935.pdf. This report has been issued in the U.K. only to persons of a kind described in Article 19 (5), 38, 47 and 49 of the Financial Services and Markets Act 2000 (Financial Promotion) Order 2005 (all such persons being referred to as "relevant persons"). This document must not be acted on or relied on by persons who are not relevant persons. Any investment or investment activity to which this document relates is only available to relevant persons and will be engaged in only with relevant persons. In other EEA countries, the report has been issued to persons regarded as professional investors (or equivalent) in their home jurisdiction. Australia: This material is issued and distributed by JPMSAL in Australia to "wholesale clients" only. This material does not take into account the specific investment objectives, financial situation or particular needs of the recipient. The recipient of this material must not distribute it to any third party or outside Australia without the prior written consent of JPMSAL. For the purposes of this paragraph the term "wholesale client" has the meaning given in section 761G of the Corporations Act 2001. Germany: This material is distributed in Germany by J.P. Morgan Securities plc, Frankfurt Branch which is regulated by the Bundesanstalt für Finanzdienstleistungsaufsicht. Hong Kong: The 1% ownership disclosure as of the previous month end satisfies the requirements under Paragraph 16.5(a) of the Hong Kong Code of Conduct for Persons Licensed by or Registered with the Securities and Futures Commission. (For research published within the first ten days of the month, the disclosure may be based on the month end data from two months prior.) J.P. Morgan Broking (Hong Kong) Limited is the liquidity provider/market maker for derivative warrants, callable bull bear contracts and stock options listed on the Stock Exchange of Hong Kong Limited. An updated list can be found on HKEx website: http://www.hkex.com.hk. Japan: There is a risk that a loss may occur due to a change in the price of the shares in the case of share trading, and that a loss may occur due to the exchange rate in the

case of foreign share trading. In the case of share trading, JPMorgan Securities Japan Co., Ltd., will be receiving a brokerage fee and consumption tax (shouhizei) calculated by multiplying the executed price by the commission rate which was individually agreed between JPMorgan Securities Japan Co., Ltd., and the customer in advance. Financial Instruments Firms: JPMorgan Securities Japan Co., Ltd., Kanto Local Finance Bureau (kinsho) No. 82 Participating Association / Japan Securities Dealers Association, The Financial Futures Association of Japan, Type II Financial Instruments Firms Association and Japan Investment Advisers Association. Korea: This report may have been edited or contributed to from time to time by affiliates of J.P. Morgan Securities (Far East) Limited, Seoul Branch. Singapore: As at the date of this report, JPMSS is a designated market maker for certain structured warrants listed on the Singapore Exchange where the underlying securities may be the securities discussed in this report. Arising from its role as designated market maker for such structured warrants, JPMSS may conduct hedging activities in respect of such underlying securities and hold or have an interest in such underlying securities as a result. The updated list of structured warrants for which JPMSS acts as designated market maker may be found on the website of the Singapore Exchange Limited: http://www.sgx.com.sg. In addition, JPMSS and/or its affiliates may also have an interest or holding in any of the securities discussed in this report – please see the Important Disclosures section above. For securities where the holding is 1% or greater, the holding may be found in the Important Disclosures section above. For all other securities mentioned in this report, JPMSS and/or its affiliates may have a holding of less than 1% in such securities and may trade them in ways different from those discussed in this report. Employees of JPMSS and/or its affiliates not involved in the preparation of this report may have investments in the securities (or derivatives of such securities) mentioned in this report and may trade them in ways different from those discussed in this report. Taiwan: This material is issued and distributed in Taiwan by J.P. Morgan Securities (Taiwan) Limited. According to Paragraph 2, Article 7-1 of Operational Regulations Governing Securities Firms Recommending Trades in Securities to Customers (as amended or supplemented) and/or other applicable laws or regulations, please note that the recipient of this material is not permitted to engage in any activities in connection with the material which may give rise to conflicts of interests, unless otherwise disclosed in the "Important Disclosures" in this material. India: For private circulation only, not for sale. Pakistan: For private circulation only, not for sale. New Zealand: This material is issued and distributed by JPMSAL in New Zealand only to persons whose principal business is the investment of money or who, in the course of and for the purposes of their business, habitually invest money. JPMSAL does not issue or distribute this material to members of "the public" as determined in accordance with section 3 of the Securities Act 1978. The recipient of this material must not distribute it to any third party or outside New Zealand without the prior written consent of JPMSAL. Canada: The information contained herein is not, and under no circumstances is to be construed as, a prospectus, an advertisement, a public offering, an offer to sell securities described herein, or solicitation of an offer to buy securities described herein, in Canada or any province or territory thereof. Any offer or sale of the securities described herein in Canada will be made only under an exemption from the requirements to file a prospectus with the relevant Canadian securities regulators and only by a dealer properly registered under applicable securities laws or, alternatively, pursuant to an exemption from the dealer registration requirement in the relevant province or territory of Canada in which such offer or sale is made. The information contained herein is under no circumstances to be construed as investment advice in any province or territory of Canada and is not tailored to the needs of the recipient. To the extent that the information contained herein references securities of an issuer incorporated, formed or created under the laws of Canada or a province or territory of Canada, any trades in such securities must be conducted through a dealer registered in Canada. No securities commission or similar regulatory authority in Canada has reviewed or in any way passed judgment upon these materials, the information contained herein or the merits of the securities described herein, and any representation to the contrary is an offence. Dubai: This report has been issued to persons regarded as professional clients as defined under the DFSA rules. Brazil: Ombudsman J.P. Morgan: 0800-7700847 / ouvidoria.jp.morgan@jpmorgan.com.

General: Additional information is available upon request. Information has been obtained from sources believed to be reliable but JPMorgan Chase & Co. or its affiliates and/or subsidiaries (collectively J.P. Morgan) do not warrant its completeness or accuracy except with respect to any disclosures relative to JPMS and/or its affiliates and the analyst's involvement with the issuer that is the subject of the research. All pricing is indicative as of the close of market for the securities discussed, unless otherwise stated. Opinions and estimates constitute our judgment as of the date of this material and are subject to change without notice. Past performance is not indicative of future results. This material is not intended as an offer or solicitation for the purchase or sale of any financial instrument. The opinions and recommendations herein do not take into account individual client circumstances, objectives, or needs and are not intended as recommendations of particular securities, financial instruments or strategies to particular clients. The recipient of this report must make its own independent decisions regarding any securities or financial instruments mentioned herein. JPMS distributes in the U.S. research published by non-U.S. affiliates and accepts responsibility for its contents. Periodic updates may be provided on companies/industries based on company specific developments or announcements, market conditions or any other publicly available information. Clients should contact analysts and execute transactions through a J.P. Morgan subsidiary or affiliate in their home jurisdiction unless governing law permits otherwise.

"Other Disclosures" last revised April 22, 2017.

Copyright 2017 JPMorgan Chase & Co. All rights reserved. This report or any portion hereof may not be reprinted, sold or redistributed without the written consent of J.P. Morgan.